

HOT WORK TOOL STEELS

Appl	ication	Segm	ents
------	---------	------	------

Hot Work

Available Product Variants

Long Products

Product Description

BÖHLER W400 VMR is a vacuum remelted material specially developed for tools with complex structures. The steel can be assigned to the 5% chromium steels and has a very high purity due to the special manufacturing technology. Because of its high degree of purity, the excellent homogeneity and the special alloying concept, BÖHLER W400 VMR is one of the hot work tool steels with the highest reachable toughness values. Therefore, this material is a problem solver in many areas when standard grades are no longer sufficient. In addition, Böhler W400 VMR has outstanding polishability. For this reason, the steel is also popular as a molding material for plastic injection molds.

Process Melting

Airmelted + VAR

Properties

- > Toughness & Ductility : very high
- > Wear Resistance : good
- > English (United Kingdom) : good
- > Hot Hardness (red hardness) : good
- Polishability : very high
- > Thermal conductivity : very high
- > Micro-cleanliness : very high

Applications

- > High Pressure Die-Casting
- > General Components for Mechanical Engineering
- > Progressive Forging (Hatebur)
- > Press Hardening / Hot Stamping

- Extrusion
- Gravity / Low Pressure Die-Casting
- Mechanical Engineering
- Forging (Hot / Semi-hot)
- > Injection Molding
- > Glasfibre reinforced plastics

Technical data

	Standards		
SEL		#207	NADCA
EN			
UNS			
AISI			
NADCA			
	SEL EN UNS AISI NADCA	SEL EN UNS AISI	SEL #207 EN UNS AISI





Chemical composition (wt. %)

С	Si	Mn	Cr	Мо	V
0.37	0.20	0.30	5.00	1.30	0.50

Material characteristics

	High temperature strength	High temperature toughness	High temperature wear resistance
BÖHLER W400 VMR	**	****	**
BÖHLER W300 ISOBLOC	**	***	**
BÖHLER W300 ISODISC	**	***	**
BÖHLER W302 ISOBLOC	***	***	***
BÖHLER W302 ISODISC	***	***	***
BÖHLER W303 ISODISC	***	***	***
BÖHLER W350 ISOBLOC	***	****	***
BÖHLER W360 ISOBLOC	****	***	****
BÖHLER W403 VMR	***	***	***

Delivery condition

Δn	nea	hαl
\neg	nca	LCU

Affilealeu	
Hardness (HB)	max. 205

Heat treatment

Annealing

Temperature	750 to 800 °C	Holding time 6 to 8 hours. Slow, controlled furnace cooling at 10 to 20°C/h (50 to 68 °F/hr) to approx. 600°C (1112°F), further cooling in air.

Stress relieving

Temperature 6		For stress relief after extensive machining or for complicated tools. Holding time depending on tool size after complete heating 2 - 6 hours in neutral atmosphere. Slow furnace cooling.
---------------	--	---

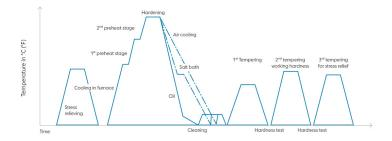
Hardening and Tempering

Temperature	980 to 990 °C	Holding time after temperature equalization: 15 to 30 minutes; In order to prevent coarsening of the grain, hardening must be carried out at the recommended temperature; Quenching: oil, salt bath (500 - 550°C [930 to 1020 °F]), air, inert gas in vacuum; After hardening, required tempering treatment to achieve desired working hardness (see tempering chart).
-------------	---------------	--

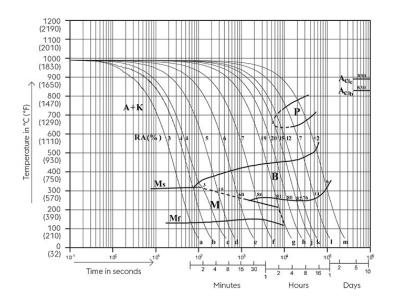




Heat treatment sequence



Continuous cooling CCT curves



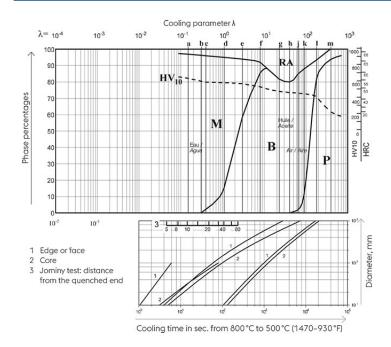
Austenitising temperature: 990°C (1814°F) Holding time: 15 minutes 5...100 phase percentages 0.15...400 cooling parameter, i.e. duration of cooling from 800 - 500°C (1472-932°F) in s x 10^{-2}

Table:

Sample	λ	HV10	Sample	λ	HV10
а	0,15	647	g	23	478
b	0,31	619	h	40	462
С	0,40	590	j	65	462
d	1,1	595	k	90	454
е	3	582	I	180	434
f	8	546	m	400	226



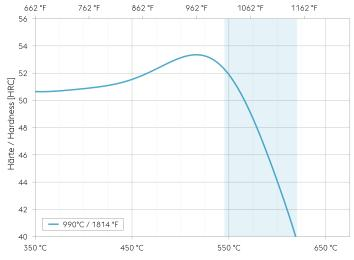
Quantitative phase diagram



A... Austenite B... Bainite K... Carbide M... Martensite P... Perlite

RA... Retained austenite

Tempering chart



Anlasstemperatur / Tempering temperature [°C / °F]

Tempering:

Slow heating to tempering temperature immediately after hardening (time in furnace 1 hour for each 0,787 inch (20 mm) of workpiece thickness but at least 2 hours / cooling in air).

It is recommended to temper at least twice.

A third tempering cycle for the purpose of stress relieving may be advantageous.

1st tempering approx. 86°F (30°C) above maximum secondary hardness.

2nd tempering to desired working hardness. The tempering chart shows average tempered hardness values.

3rd for stress relieving at a temperature 86 to 122°F (30 to 50°C) below highest tempering temperature.

Recommended tempering temperature range is indicated by the blue area in the chart.

Hardening temperature: 990°C (1814°F) Specimen size: square 20 mm



Physical Properties

Temperature (°C)	20
Density (kg/dm³)	7.8
Thermal conductivity (W/(m.K))	31.5
Specific heat (kJ/kg K)	0.46
Spec. electrical resistance (Ohm.mm²/m)	-
Modulus of elasticity (10 ³ N/mm ²)	211

Thermal Expansions between 20°C | 68°F and ...

Temperature (°C)	100	200	300	400	500	600
Thermal expansion (10 ⁻⁶ m/(m.K))	11	11.2	11.9	12.7	14	14.3

If other available product variants are listed in addition to long products, please note that these may differ in terms of melting process, technical data, delivery and surface condition as well as available product dimensions. For mandatory technical specifications, other requirements and dimensions, please contact our regional voestalpine BÖHLER sales companies. The data contained in this brochure is merely for general information and therefore shall not be binding on the company. We may be bound only through a contract explicitly stipulating such data as binding. Measurement data are laboratory values and can deviate from practical analyses. The manufacture of our products does not involve the use of substances detrimental to health or to the ozone layer.

voestalpine BÖHLER Edelstahl GmbH & Co KG

Mariazeller Straße 25 8605 Kapfenberg, AT T. +43/50304/20-0 E. info@bohler-edelstahl.at https://www.voestalpine.com/bohler-edelstahl/de/

